Confidence in the Health Care System and Access to Health Care

December 10, 2009 EBRI-ERF Forum Washington, D.C.

Mathew Greenwald Mathew Greenwald & Associates



Methodology of Health Confidence Survey

- 12th annual measure of confidence in the health care system
- 1,000 telephone interviews of Americans age 21+ (820 landline, 180 cell phone interviews)
- Interviews conducted May 8 to June 2, 2009
- Data weighted by age, gender, and education to reflect national population ages 21+
- Margin of error for questions asked of all respondents is approximately +/- 3.5 percentage points

High Accumulation Needed for Health Care

Accumulation Needed by Married Couple, Both Age 65, for Average Medigap Policy (F), Medicare Part B, Medicare Part D and Average Prescription Drug Spending (in 2018)

Longevity	Accumulation Needed		
(in percentile)			
50 th	\$325,000		
75 th	\$424,000		
90 th	\$511,000		

The economy dominates the list of this year's most critical concerns.

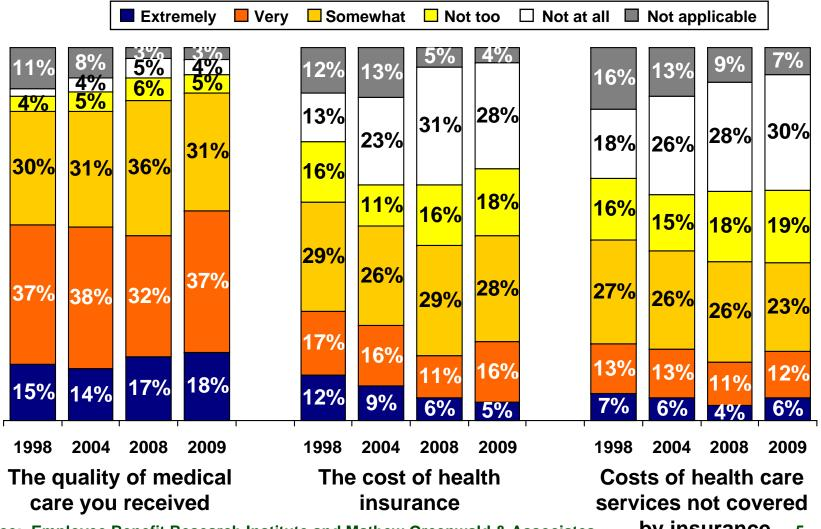
Which one of the following issues do you believe is the most critical in America today? * (2009 n=1,000)

	1998 (%)	2004 (%)	2008 (%)	2009 (%)
The economy	9	17	33	47
Health care	14	22	13	15
The federal budget deficit	6	4	NA	12
Education	24	13	NA	7
The war	NA	16	11	7
Terrorism	NA	21	6	4
Energy and gas prices	NA	NA	24	4

^{*}The seven response categories offered vary from year to year.

In general, Americans are satisfied with health care quality, but not costs.

I would like to ask you about some specific aspects of the health care you have received over the past two years. How satisfied are you about the following? (2009 n=1,000)



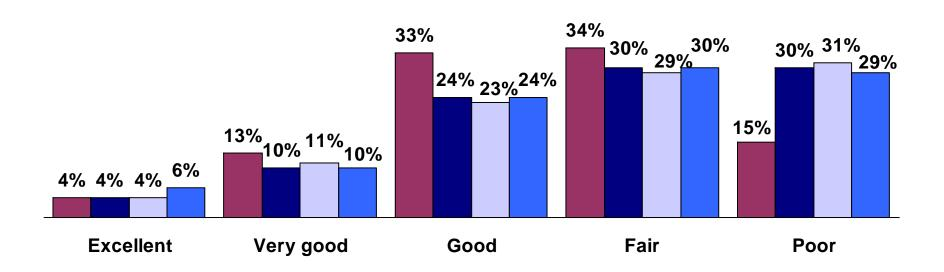
Source: Employee Benefit Research Institute and Mathew Greenwald & Associates, 1998–2009 Health Confidence Surveys

by insurance 5

The majority of Americans continue to rate the health care system as fair or poor.

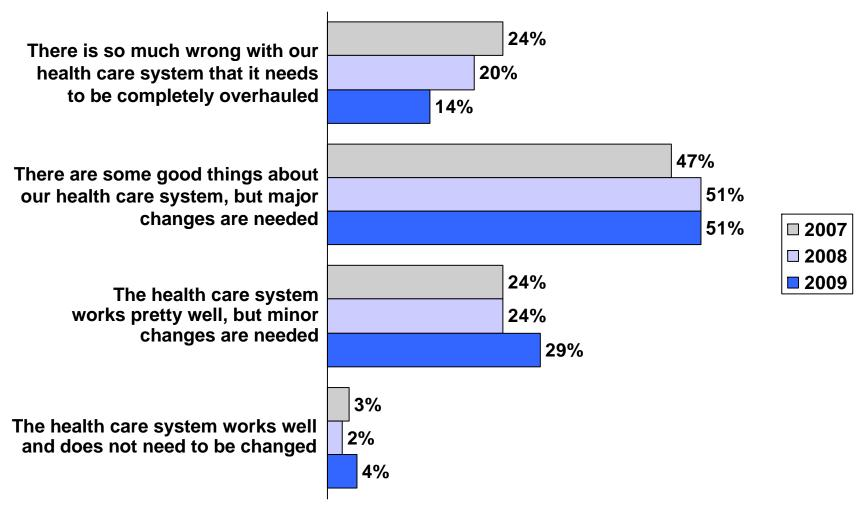
How would you rate the health care system in America today? (2009 n=1,000)





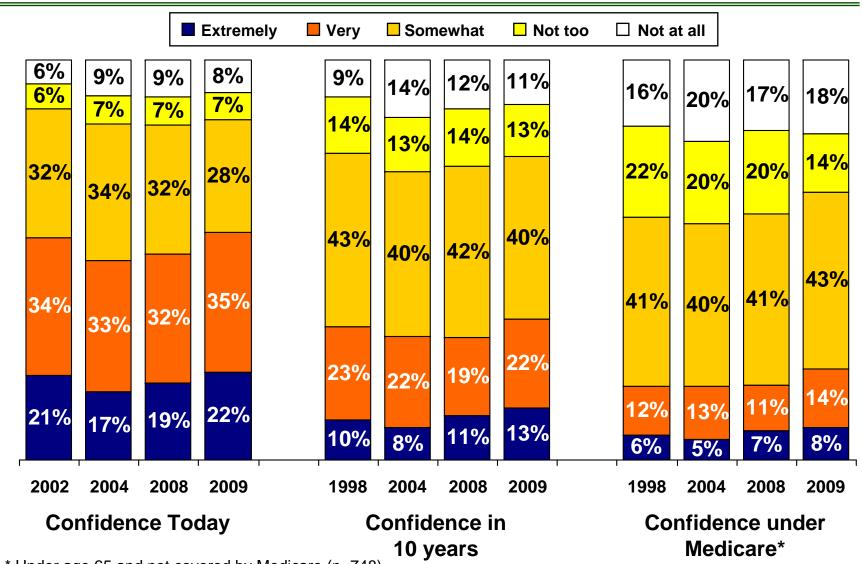
Half think major changes are needed; a seventh say the system needs a complete overhaul.

Which of the following comes closest to your view about the health care system in America today? (2009 n=1,000)



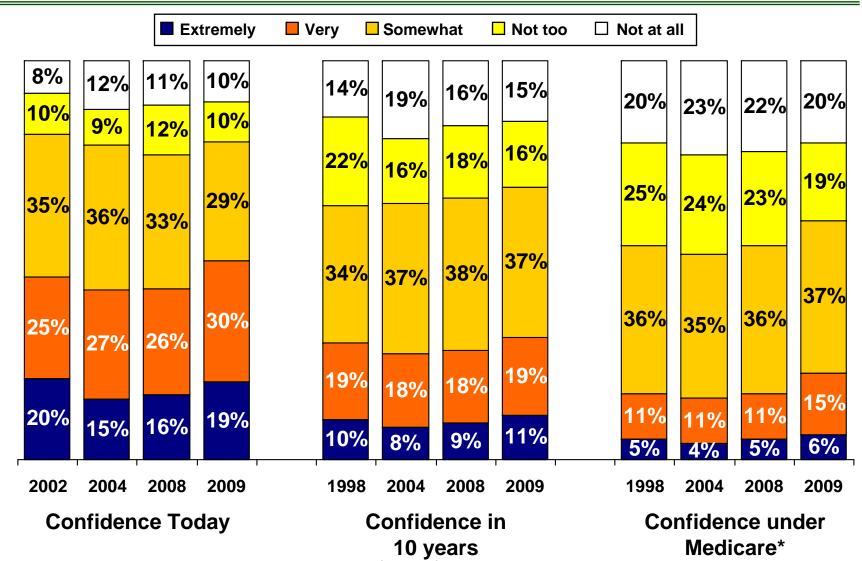
Source: Employee Benefit Research Institute and Mathew Greenwald & Associates, 2007-2009 Health Confidence Survey

Current confidence reasonably high in ability to get needed treatment



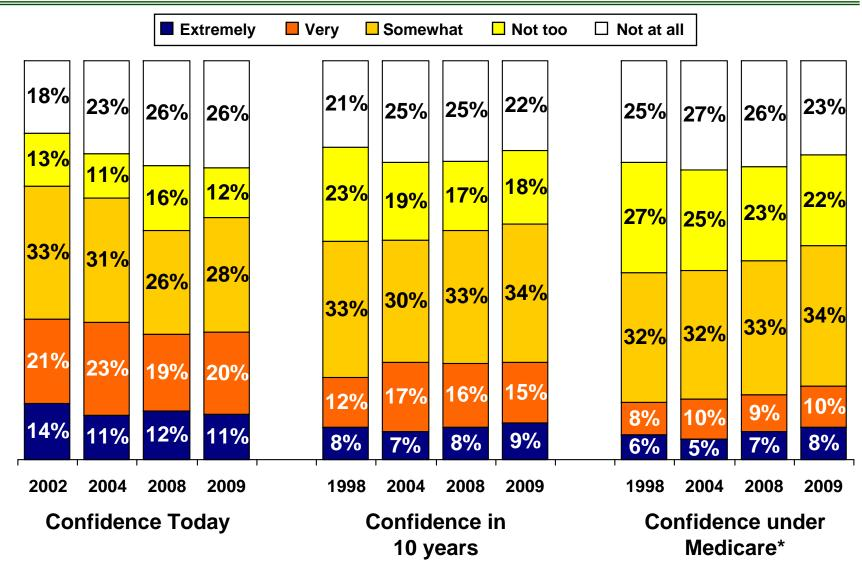
^{*} Under age 65 and not covered by Medicare (n=748)

Lower confidence in choice about care provider



^{*} Under age 65 and not covered by Medicare (n=748) Source: Employee Benefit Research Institute and Mathew Greenwald & Associates, 1998–2009 Health Confidence Surveys

Lowest confidence in ability to afford health care

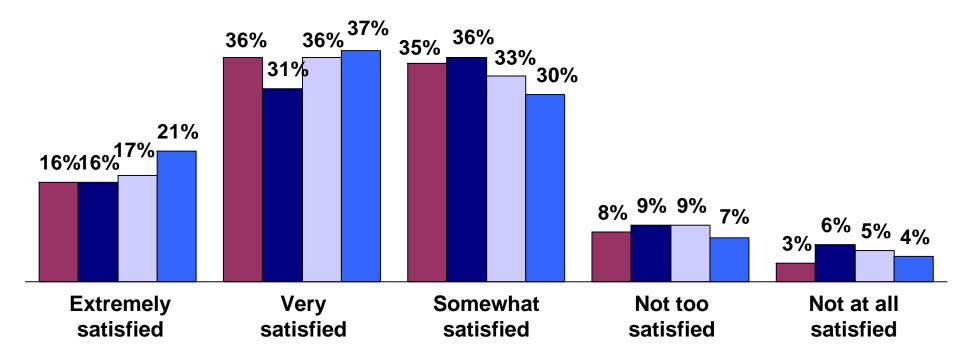


^{*} Under age 65 and not covered by Medicare (n=748) Source: Employee Benefit Research Institute and Mathew Greenwald & Associates, 1998–2009 Health Confidence Surveys

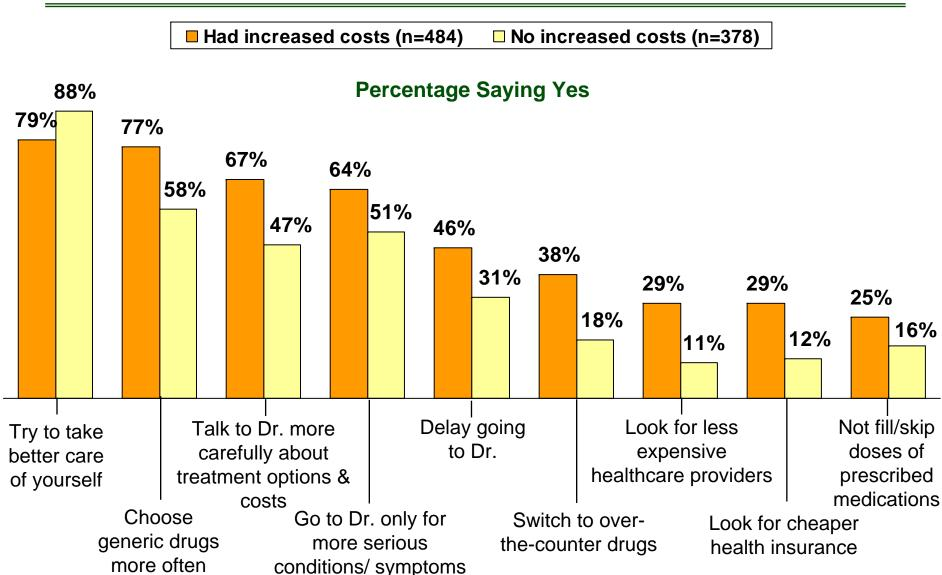
Satisfaction with own health insurance plan remains strong.

Overall, how satisfied are you with your current health insurance plan? Among those with health insurance coverage (2009 n=862)





Those experiencing cost increases are more likely than other insureds to report changes in behavior.



Source: Employee Benefit Research Institute and Mathew Greenwald & Associates, 2009 Health Confidence Survey